

# - BUREAU OF AGRICULTURE AND FISHERIES STANDARDS - TECHNICAL BULLETIN

Number: <u>OAD-05</u> Date Published: <u>08/07/23</u>

Title	Efficacy Trial Terminal Report: Parker Neem Tonic as an Effective Organic Bio-Control Agent against Cecid fly ( <i>Procantarinia sp.</i> ), Mango leafhopper ( <i>Idioscopus clypealis</i> ), and Fruit fly ( <i>Ceratitis cosyra</i> ) of Mango of ( <i>Mangifera indica</i> L.)				
Introduction	Mango is the third most important crop in the country based on export volum and value. Based on Philippine Statistic Authority (PSA) data in 2014, the regional mango performance had declined in terms of production in metri tons, from 382,569 metric tons (MT) in 2008 to 276,661 MT in 2011. Similarly its yield per hectare had also decreased from 22.09 MT to 21.34 MT. The decreasing yield performance was brought about by the occurrence of pest. The most destructive pest was "kurikong" which was caused by mango ceci fly. Other important pests also contribute to low yields, like fruit flies and lead hoppers. This leads to the rigorous use of chemical pesticides that kill pollinators in the ecosystem (National Crop Protection Center-University of the Philippines, Los Banos 2008).				
	The cecid fly is a mosquito-like insect that lays its eggs on the fruit surface and young mango leaves. The larvae bore into the fruit, and feed on it, resulting in damage to mango fruits. This renders the fruit non-marketable, thus, bringing out financial loss to the mango grower.				
	Over the past 30 years, crop protection in mangoes has relied heavily or synthetic chemical pesticides, but the intensive application has caused the evolution of resistance in insect pests' populations. Therefore, alternative pest management tactics are needed. Chaudhary (2017) concluded that the use of botanical pesticides offers an eco-friendly pest control strategy to aid agricultural practices. Biological pesticides are pest management agent based on living microorganisms or natural products. They have proven potential for pest management. Neem plant-based insecticides have been the most accepted bio-pesticides, due to the presence of multiple limonoids in neem plant extracts and oil that not only provides a sustainable pest control mechanism but also prevents plant disease resistance, from various syntheti insecticides.				
	Azadirachtin has a variety of physiological effects on many insect pests, such as antifeedant, growth and development inhibition, impairment of oocyte structure, inhibition of fecundity, and egg viability. The commercial name of the product under trial is Parker Neem Tonic and was classified as botanical This study was conducted to determine the effect of Parker Neem Tonic against the major pests in mango.				
Objective	The general objective of efficacy trials was to generate efficacy data for Parke Neem Tonic to support product label expansion with DA-BAFS. Specifically the trial aimed to determine the efficacy of Parker Neem Tonic against cecie fly, leafhopper, and fruit fly of mango.				

Methodology 1	. Time and location of the study
	The efficacy trials were conducted at Don Montano, Umingan, Pangasinan (Site 1), and Cayamabanan, Urdaneta, Pangasinan (Site 2) from January 2022 to May 2022
	2022 to May 2022.
2	<b>Target crops and pests. Mango (Mangifera indica)</b> is an edible stone fruit produced by the tropical tree, a member of the cashew family (Anacardiaceae), and one of the most important and widely cultivated fruits of the tropical world. Mango is one of the most popular fruits, typically 8–12 centimeters ( or 3–5 inches) long. Ripe fruits are greenish yellow while unripe ones are green. The fruits can be round, oval, heart, or kidney-shaped. The interior flesh is bright orange and soft with a large, flat pit in the middle. Mangoes are a good source of fiber and antioxidants, including vitamin C which supports a healthy immune system.
	<b>Cecid fly (</b> <i>Procantarinia sp.</i> <b>)</b> is a very destructive pest of mango. It commonly lays its eggs on the fruit surface and young mango leaves. As the larva bores into the fruits and feeds, the larva causes circular spots or holes in the fruits. When cecid fly attack at an early stage of fruit development, the fruits fall off from the tree. Under heavy infestations, the leaves wrinkle and remain yellow.
	<b>Mango leafhopper (Idioscopus clypealis)</b> is usually a wedge-like shape with a broad, round head, and globular eyes. Adults are golden or dark brown and about 4-5mm long. Nymphs are yellow-brown, with red eyes. Mango hoppers lay their eggs singly in the florets, leaf veins, and leaf lamina, depending on the species. Both nymphs and adults suck the sap from tender shoots and inflorescence resulting in withering and shedding of flower buds and also wilting and drying of shoots and leaves.
	<b>Fruit fly (Ceratitis cosyra)</b> is commonly known as the marula fruit fly based on its common occurrence in mango fruit. Fruit flies caused high production losses and were considered as major pests of many fruit crops like mango. The damage to fruit flies in mangoes begins when the female fly punctures the skin of the fruit and lays eggs underneath it. Decay is caused by the larvae feeding in the flesh of the fruit, which renders the fruit unmarketable. Fruit flies cause direct damage to fruits as a result of the larvae feeding on fruit pulp.
3	<b>Experimental design and layout</b> The experiment was laid out in Randomized Complete Block Design (RCBD) with four treatments and replications, as shown in Figure 1. A total of 16 fruit-bearing trees, and one tree per treatment and replication. The approximate area utilized was 2000 square meters.
ŋ	The treatment applications, including rates and frequency, are shown in Table

Table 1. Treatment applications, rates, and frequency **Treatment** Description Rate **Timing of Application** Liters ml/liter per tree water Untreated 1 First application -14 DAFI (flower bud emergence) 2 RR 10 500ml/50L/ Second application tree 35-40 DAFI (fruit development 2RR 20 1000ml/50 3 stage/ corn seed size) L/tree Third Application -60-62 DAFI 0.5RR 5 250ml/50L/ 4 (chicken egg-size) tree

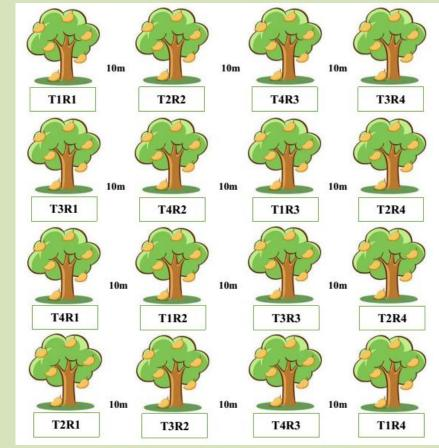


Figure 1. Experimental Design and Layout

# 4. Cultural management practices

Prior to treatment applications, 20 selected panicles per tree with uniform flower intensity were tagged for sampling and assessment. Flower inducer was used to enhance flowering, using Potassium Nitrate at a rate of 4.0 kg/100L water to attain a higher flowering response. Throughout the duration of the experiment, there were no pesticides applied, except for the flower inducer.

### **Pruning and fertilization**

Minimal or sanitary pruning was done prior to the scheduled flower inducement. All dead and unproductive twigs and branches were removed, including the overcrowded branches to open the canopy center for better light penetration and air circulation. Fertilizer was applied using 25 kg of organic fertilizer per tree one week before the scheduled flower induction. Irrigation water was applied after the application of organic fertilizer.

## Weeding

Grasscutter was used to eradicate taller weeds and followed by spraying of round-up herbicide.

### Harvesting

Manual harvesting as practiced by common mango growers was done.

## DATA GATHERED.

1. *Cecid fly damage.* The efficacy assessment was based on the number of fruits showing the symptom (circular brown scab) of cecid fly infestation. The data collection was done after each spraying period, and using the following rating scale (Table 2):

#### **Table 2. Rating Scale on Damage Fruit**

RATING SCALE	% Damage on Fruit		
1	No damage		
3	1-10		
5	11-20		
7	21-30		
9	> 30		

2. *Leafhopper damage.* The panicles were rated in terms of the degree of drying from bud break to full bloom one day before, three days, and five days after application using the following rating scale (Table 3):

#### Table 3. Rating Scale on Dry Panicle

RATING SCALE	% Dry Panicle		
1	No damage		
3	1-10		
5	11-20		
7	21-30		
9	> 30		

3. *Fruit fly damage.* Damage of fruit flies in mangoes begins when the female fly punctures the skin of the fruit and lays eggs underneath Damage rating scale used was shown below (Table 4):

#### **Table 4. Rating Scale on Fruit Injury**

RATING SCALE	% Fruit Injury		
1	No damage		
3	1-10		
5	11-20		
7	21-30		
9	> 30		

	<ul> <li>of Parker Neem Tonic at the minimum standard Bio-Control Agents)</li> <li>Table 6.1 Percent reduct Umingan, Pangasinan (Site</li> </ul>	10ml/L and 20m efficacy set by t tion in the leaf	ll/L were yie he PNS/BAI	eld a result that pass FS 183:2016 (Orga
	2. <b>Percent reduction in</b> reduction per site location		_	
	T3 – 2RR Parker Neem Tonic	20mlL	60.37%	57.09%
	T2 – RR Parker Neem Tonic	10ml/L	54.18%	50.37%
	Treatments	Dosage Rate per Liter of water	% Efficacy against control	% Efficacy against control at harvest
	Table 5.2 Percent reducti Urdaneta, Pangasinan (Si	<b>U</b>	aused by ce	cid fly, Cayamban
	T3 – 2RR Parker Neem Tonic	20mlL	58.05%	59.04%
	T2 – RR Parker Neem Tonic	10ml/L	51.34%	52.22%
	Treatments	Dosage Rate per Liter of water	% Efficacy against control	% Efficacy against control at harvest
	Montano, Umingan, Panga			-
	Table 5.1 Percent redu		U U	Ĩ
	20ml/L were yield a res by the PNS/BAFS 183:20	•		•
	percent reduction of dan in Tables 5.1 and 5.2. Th			
	1. Percent reduction of d	lamaged fruits	caused by o	cecid fly. The aver
Results & Discussion	The product, Parker Neem control on the following pe		-	
	compared with untreated observations showing the e			6
	أرجام ويتقيب والانتيار المتبوع ويتبعهم			ate of treatments w

Dosage Rate per Liter of water	% Efficacy against control
10ml/L	53.28%
20mlL	61.39%
	Liter of water 10ml/L

Table 6.2 Percent reduction in the leafhopper damage, Cayambanan,Urdaneta, Pangasinan (Site 2)

Treatments	Dosage Rate per Liter of water	% Efficacy against control
T2 – RR Parker Neem Tonic	10ml/L	59.81%
T3 – 2RR Parker Neem Tonic	20mlL	65.89%

3. **Percent reduction of the damaged fruits caused by fruit fly.** The average percent reduction of damage caused by fruit fly per site location is shown in Tables 7.1 and 7.2. The applications of Parker Neem Tonic at 10ml/L and 20ml/L were yield a result that passed the minimum standard efficacy set by the PNS/BAFS 183:2016 (Organic Bio-Control Agents)

## Table 7.1 Percent reduction of the damaged fruits caused by fruit fly, Don Montano, Umingan, Pangasinan (Site 1)

Treatments	Dosage Rate per Liter of water	% Efficacy against control	% Efficacy against control at harvest
T2 – RR Parker Neem	10ml/L	58.28%	56.61%
Tonic			
T3 – 2RR Parker Neem	20mlL	55.26%	62.71%
Tonic			

 Table 7.2 Percent reduction of the damaged fruits caused by fruit fly,

 Cayambanan, Urdaneta, Pangasinan (site 2)

	Treatments	Dosage Rate per Liter of water	% Efficacy against control	% Efficacy against control at harvest
	T2 – RR Parker Neem Tonic	10ml/L	52.28%	54.10%
	T3 – 2RR Parker Neem Tonic	20mlL	58.17%	58.96%
Conclusion and Recommendation	The Parker Neem Tonic OBCA was able to meet the percent efficacy standards set by the Philippine National Standards for Organic Bio-control Agents (PNS/BAFS 182:2016) at $\geq$ 50 percent, and as required by the Department Circular (DC) 5, Series of 2020 ( <i>Guidelines on the Registration of Organic Bio-Control Agents Producers and Products</i> ).			
Researchers and Company Profile	CONSTANCIA C. DACUMO Retired University Professo DA-BAFS Certified Resear DA Special Order No. 065 s ENVIRO SCOPE SYNERGY 270 Gasanco Compound Mo	or, r <b>cher</b> eries 2022 INC.	oad, Pasay Ci	ty
	DA - BAFS Registered Pro Organic Soil Amendments (			

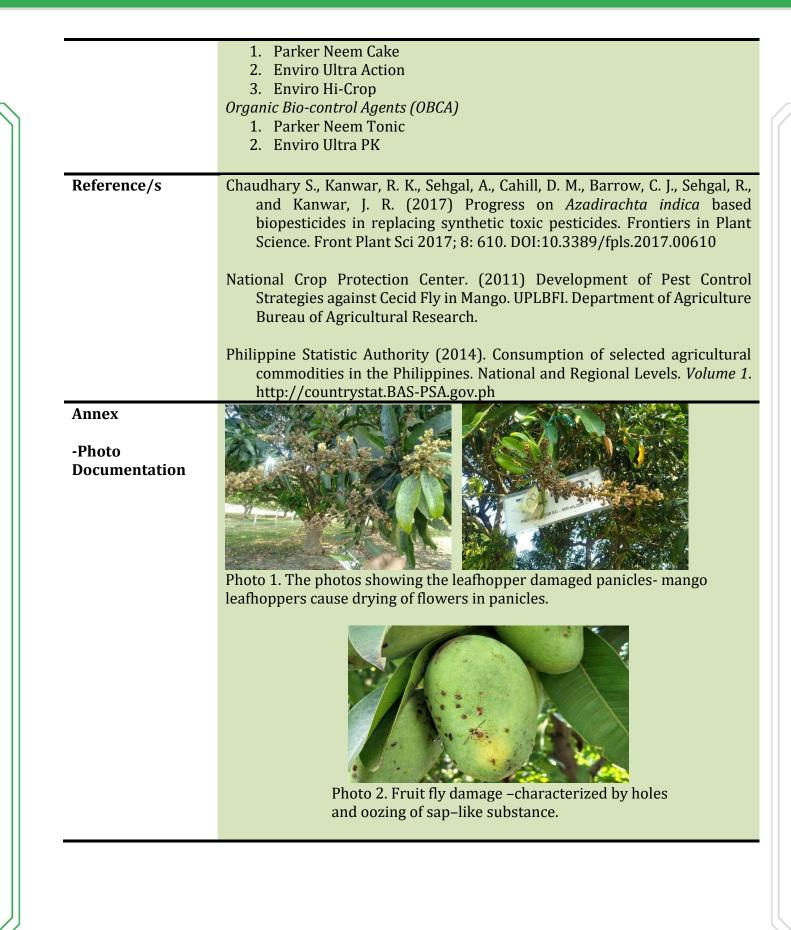




Photo 3. Cecid fly damage - damage on fruits known as "kurikong".



Photo 4. Cleaning of the experimental area using a grasscutter.



Photo 5. Selection of experimental trees.



Photo 6. Tagging on selected panicles per tree.



Photo 7. Measurement of panicle at 28 DAFI



Photo 8. Treatment application showing the application of treatments using power sprayer.




Photo 9. Flowering stage at 25 DAFI



Photo 10. Fruiting stage at 45 DAFI.



Photo 11. Weight of the fruit dropped at 90 DAFI.



Photo 12. Mango fruit fly damage (left) and cecid fly damage (right).



Photo 13. Harvesting of mango fruits.



Photo 14. Weighing of non-marketable fruits



Photo 15. Weighing of marketable fruits



Photo 16. Representative marketable and non-marketable fruits harvested per tree